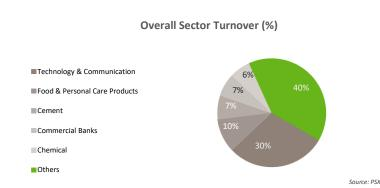
MARKET WRAP

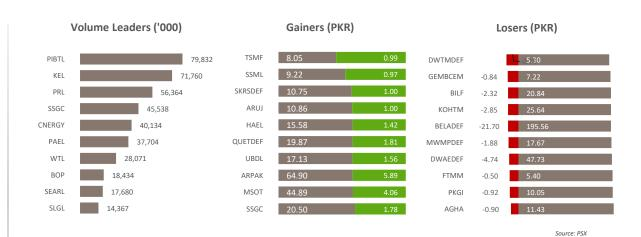


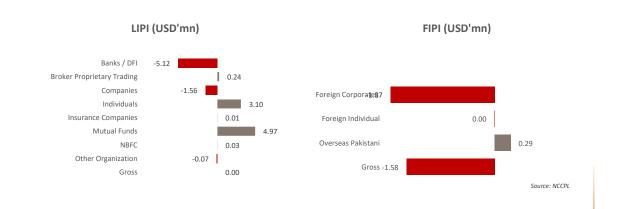
KSE-100 Index		KSE-All Index		KSE-30 Index		KMI-30 Index		KMI-All Index		
	408 mn	▼ -0.45%	792 mn	▼ -0.20%	183 mn	▼ -0.46%	146 mn	▼ -0.44%	590 mn	▼ -0.11%
	93,224.56	-423.76	59,708.17	-119.90	28,884.92	-132.85	141,563.3	-624.86	41,170.72	-45.43

Market Summary

The stock market on Tuesday remained volatile throughout the day and concluded the session in the red zone amid profit taking by the investors. The Benchmark KSE-100 index made an intra-day high and low at 93,871.61 (223 points) and 92,893.11 (-755.21 points) respectively while closed at 93,224.56 by losing 426.76 points. PKR in today's interbank depreciated by Rs 0.06 against USD and closed at Rs277.92. The value of shares traded during the day was Rs30.778 billion. Market capitalization stood at around Rs12.029 trillion. Overall, trading volumes for the day decreased to 792.12 million shares compared with Monday's tally of 812.08 million. PIBTL was the volume leader with 79.8 million shares, losing Rs0.26 to close at Rs8. It was followed by KEL with 71.8 million shares, gaining Rs0.15 to close at Rs5.13 and PRL with 56.4 million shares, gaining Rs1.88 to close at Rs26.88.







PORTFOLIO INVESTMENTS (SECTOR WISE)



(USD' mn)

		Cement	Banks	Fertilizer	Food	E&P	ОМС	Power	Tech	Textile	Others	Gross
	Banks / DFI	-0.63	0.02	-0.07	-	-0.50	-1.09	0.00	-0.53	0.01	-2.34	-5.12
	Broker Proprietary Trading	0.04	-0.09	0.00	-0.13	-0.20	0.33	-0.01	0.09	0.03	0.19	0.24
	Companies	0.23	0.02	0.26	0.07	-1.99	-0.06	0.25	0.08	-0.00	0.42	-0.74
LIPI	Individuals	0.28	0.12	-0.07	0.14	2.02	0.47	-0.39	0.21	-0.06	0.38	3.10
Portfolio	Insurance Companies	-0.21	0.04	0.42	-0.08	-0.06	-0.08	0.09	0.09	-0.00	-0.19	0.01
	Mutual Funds	0.23	-0.14	-0.20	-0.01	1.73	1.08	-0.02	-0.00	0.02	1.47	4.14
	NBFC	0.00	-	-	-0.00	0.01	0.00	0.01	-0.00	-	0.00	0.03
	Other Organization	0.00	0.01	0.00	0.05	-0.12	0.00	-0.00	-0.01	-0.00	-0.01	-0.07
	LIPI Total	-0.07	-0.01	0.34	0.03	0.87	0.64	-0.07	-0.07	-0.00	-0.07	1.58

(USD' mn)

		Cement	Banks	Fertilizer	Food	E&P	OMC	Power	Tech	Textile	Others	Gross
	Foreign Corporates	0.01	-0.02	-0.29	-0.00	-0.65	-0.96	0.04	-	-	0.00	-1.87
FIPI Portfolio	Foreign Individual	-	0.00	-	0.00	-0.00	-	-	-0.00	-	0.00	-0.00
1 01 (10110	Overseas Pakistani	0.06	0.03	-0.05	-0.03	-0.22	0.32	0.03	0.07	0.00	0.07	0.29
	Total	0.07	0.01	-0.34	-0.03	-0.87	-0.64	0.07	0.07	0.00	0.07	-1.58

Source: NCCPL

INSIDER TRANSACTIONS

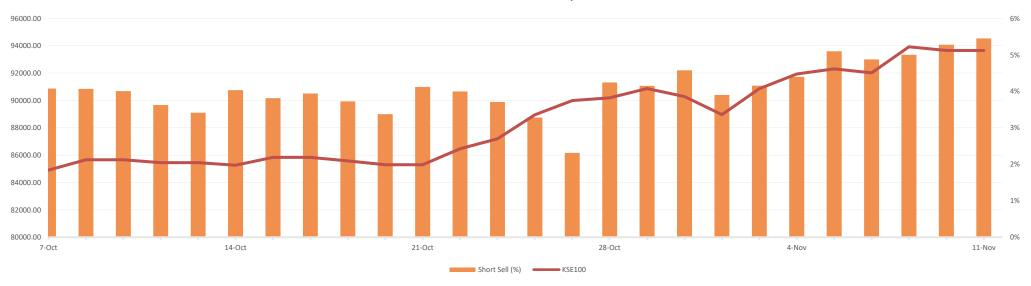


Sr. No.	Transaction Date	Symbol	Insider Name	Designation	Buy	Sell	Avg. Rate	Net Shares	Net Value
1	11/Nov/24	FHAM	H4 Management Private Limited	Substantial Shareholder	232,869	-	15.10	232,869	3,516,322
2	11/Nov/24	KOSM	MOHAMMAD HAMZA YOUSAF	Executive Director	-	-	0.00	-	-
3	11/Nov/24	UBL	Sir Mohammad Anwar Pervez	Non-Executive Director	162,040	-	312.96	162,040	50,712,038
4	11/Nov/24	TBL	Treet Corporation Limited	Substantial Shareholder	-	344,953	14.38	-344,953	-4,960,424
5	11/Nov/24	CPPL	MRS. SAKINA PESNANI	Spouse	-	3,500	120.60	-3,500	-422,100

FUTURES OPEN INTEREST



KSE-100 VS % Short Sell Of Total Open Interest



Monday, November 11, 2024

Top 10 Short Sold Scrips	Short Sell Volume ('000)	% Of Open Interest	% Of Free Float	Last Day Short Sell Vol. ('000)	Change (%)
FFBL-NOV	1,001	78.76%	0.22%	1,139	12.1% ▼
ATRL-NOVB	729	53.21%	1.71%	774	5.8% ▼
PIAHCLA-NOV	4,647	30.70%	2.46%	4,506	-
SSGC-NOV	4,393	28.26%	1.42%	3,648	20.4% ▲
DGKC-NOV	1,462	27.45%	0.67%	1,476	0.9% ▼
SEARL-NOV	1,757	25.49%	0.69%	709	147.9% ▲
FFC-NOV	158	24.26%	0.02%	168	5.9% ▼
SNGP-NOV	398	20.46%	0.14%	378	5.2% ▲
HUMNL-NOV	1,587	19.43%	0.28%	1,894	16.2% ▼
SAZEW-NOVC	267	17.66%	1.26%	284	5.9% ▼

DISCLAIMER

This report has been prepared by Abbasi & Company (Private) Limited and is provided for information purposes only. Under no circumstances, this is to be used or considered as an offer to sell or solicitation of any offer to buy. While reasonable care has been taken to ensure that the information contained therein is not untrue or misleading at the time of publication, we make no representation as to its accuracy or completeness and it should not be relied upon as such. From time to time, Abbasi & Company (Private) Limited and or any of its officers or directors may, as permitted by applicable laws, have a position, or otherwise be interested in any transaction, in any securities directly or indirectly subject of this report. This report is provided only for the information of professional advisers who are expected to make their own investment decisions without undue reliance on this report. Investments in capital markets are subject to market risk and Abbasi & Company (Private) Limited accepts no responsibility whatsoever for any direct or indirect consequential loss arising from any use of this report or its contents. In particular, the report takes no account of the investment objectives, financial situation, and needs of investors, who should seek further professional advice or rely upon their own judgment and accume no before making any investment. The views expressed in this report are those of Abbasi & Company (Private) Limited as a firm may have business relationships, including investment—banking relationships, with the companies referred to in this report. Abbasi & Company (Private) Limited does not act as a market maker in the securities of the subject company. Abbasi & Company (Private) Limited or any officers, directors, associates or close relatives do not have a financial interest in the securities of the subject company to a mamount exceeding 1% of the value of the securities of the subject company (Private) Limited or any officers, directors, associates or close relatives are not currently servi

VALIDITY OF THE PUBLICATION OR REPORT

The information may be subject to change without notice, its accuracy is not guaranteed, it may be incomplete or condensed and it may not contain all material information concerning the company, jurisdiction or financial instruments referred to in this report. The valuations, opinions, estimates, forecasts, ratings or risk assessments herein constitutes a judgment as of the date of this report and were based upon several estimates and assumptions and are inherently subject to significant uncertainties and contingencies. It can be expected that one or more of the estimates on which the valuations, opinions, estimates, forecasts, ratings or risk assessments were based will not materialize or will vary significantly from actual results. Therefore, the inclusion of the valuations, opinions, estimates, forecasts, ratings or risk assessments described herein is not to be relied upon as a representation and/or warranty by Abbasi & Company (Private) Limited and/or its other associated and affiliated companies, that:

- I. Such valuations, opinions, estimates, forecasts, ratings or risk assessments or their underlying assumptions will be achieved, and
- II. There is any assurance that future results or events will be consistent with any such valuations, opinions, estimates, forecasts, ratings or risk assessments stated therein

DEFINITION OF TERMS

TP	Target Price	DDM	Dividend Discount Model	FCF	Free Cash Flows
FCFE	Free Cash Flows to Equity	FCFF	Free Cash Flows to Firm	DCF	Discounted Cash Flows
PE	Price to Earnings Ratio	PB	Price to Book Ratio	BVPS	Book Value Per Share
EPS	Earnings Per Share	DPS	Dividend Per Share	ROE	Return of Equity
ROA	Return on Assets	SOTP	Sum of the Parts	JPB	Justified Price to Book

Ratings are updated to account for any development impacting the economy/sector/company, changes in analysts' assumptions or a combination of these factors.

VALUATION METHODOLOGY

To arrive at our Target Price, Abbasi & Company (Private) Limited uses different valuation methods which include:

- I. Discounted Cash Flow Model
- II. Dividend Discount Model
- II. Relative Valuation Model
- IV. Sum of Parts Valuation

PREPARED BY

Muhammad Rashid Nawaz Phone: (+92) 42 38302028

Ext: 116

Email: haroon@abbasiandcompany.com

RESEARCH DEPARTMENT

6 - Shadman, Lahore Phone: (+92) 42 38302028; Ext: 116, 117 Email: research@abbasiandcompany.com web: www.abbasiandcompany.com

HEAD OFFICE

6 - Shadman, Lahore Phone: (+92) 42 38302028

Email: support@abbasiandcompany.com web: www.abbasiandcompany.com